

Nuclias Connect AC1200 Wave 2 Wall-Plated Access Point

The DAP-2622 Nuclias Connect AC1200 Wave 2 Wall-Plated Access Point converts any Ethernet wall socket into a high-speed AC Wave 2 Wi-Fi access point, delivering simultaneous dual-band 2x2 MIMO technology to small, medium, and enterprise networks.

DAP-2622

- New generation IEEE 802.11ac Wave 2 wireless with high-speed 1200 Mbps throughput
- Powerful management, monitoring, and troubleshooting functionality with Nuclias Connect
- Flexible access through web (HTTP), SSL, SSH and Telnet
- Three LAN ports offer expansive backhaul to your wired network, eliminating bottlenecks at the AP
- Support for Power over Ethernet 802.3at means less wires, for cleaner and easier deployment
- Stay secure with WPA2/WPA™ Personal & Enterprise wireless encryption
- Supports multiple AP modes for performance optimization based on your network's needs
- MAC address filtering and WLAN partitioning ensure ultimate control of your network
- Captive portal with industry-standard authentication for enhanced access management
- Wall-plate design for installation on Ethernet wall sockets
- Compatible with both US and EU power outlets
- Features a PoE Out port for powering PoE-capable devices and connecting them to the network¹











Nuclias Connect



Free-to-Download

Management Software



Inexpensive Hardware Controller



Searchable Event Log and Change Log



License-Free Access Points



Traffic Reporting & Analytics



Authentication via Customizable Captive Portal, 802.1x and RADIUS Server, POP3, LDAP, AD



Backwards-Compatibility



Remote Config. & Batch Config.



Multilingual Support



Intuitive Interface



Multi-Tenant & Role-Based Administration



Payment Gateway (Paypal) Integration and Front-Desk Ticket Management


| General | |
|-------------------|--|
| Device Interfaces | 1 x 10/100/1000 Mbps Gigabit PoE Uplink Port, 1 x 10/100/1000 Mbps Gigabit PoE Out Downlink Port, 1 x 10/100/1000 Mbps Gigabit Ethernet Downlink Port |
| LEDs | Power/Status |
| Antennas | 2 x internal |
| Data Signal Rate | Up to 1200 Mbps |

| Functionality | |
|---|--|
| Standards | IEEE 802.11a/b/g/n/ac, IEEE 802.3u/ab, IEEE 802.3az Energy-Efficient Ethernet (EEE), IEEE 802.3at Power over Ethernet |
| Operating Frequency Maximum Output Power(EIRP) | 2.4 to 2.4835 GHz, 5.15 to 5.35 GHz 2.4 GHz band: 20 dBm, 5 GHz band: 20 dBm |
| Security Protocol | WPA2/WPA™ Personal/Enterprise, WEP 64/128- bit, SSID broadcast disable, MAC address access control, internal RADIUS server |

| Software | |
|--------------------|--|
| Network Management | Telnet, Secure Telnet (SSH), Web (HTTP), |
| | Secure Socket Layer (SSL), Traffic |
| | control, D-Link Nuclias Connect |

| Physical | |
|------------------------|--|
| Power Supply | IEEE 802.3at PoE |
| Max. Power Consumption | 9.5 W, 21.5 W (including PoE output) |
| MTBF | > 30,000 hours |
| Operating Temperature | 0 °C to 40 °C (32 °F to 104 °F) |
| Storage Temperature | -20 °C to 65 °C (-4 °F to 149 °F) |
| Operating Humidity | 10% to 90% |
| Storage Humidity | 5% to 95% |
| Weight | 212 g (0.47 lb) without mounting base, 250.9 g (0.49 lb) with mounting base |
| Dimensions | 154.1 x 95 x 27.4 mm (6 x 3.7 x 1 in) |
| Certifications | CE, FCC |







Antenna Pattern / DAP-2622

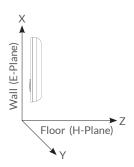
(f=2.45) [1] (f=2.45) [2]

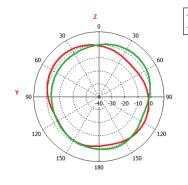
- (f=5.5) [3]

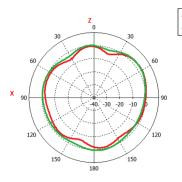
(f=5.5) [4]

Orientation H-Plane E-Plane

2.4 GHz Wall Mounted





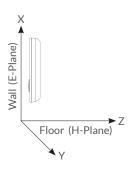


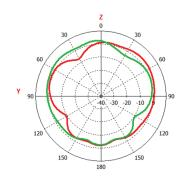
- (f=2.45) [1] - (f=2.45) [2]

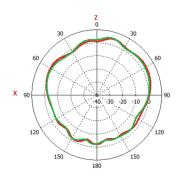
- (f=5.5) [3]

(f=5.5) [4]

5 GHz Wall Mounted







Order Information / DAP-2622

DAP-2622

Nuclias Connect AC1200 Wave 2 Wall-Plated Access Point